# A Novel Genomics-Based Platform for the Creation of Environmental-Responsive Gene Promoters

Juan Manuel Iglesias, Ross M. Fraser, Sean Moran, Patricia del Rio, Katie Baker, Sinclair Cooper, Graham Whyteside, Nicolle Kippen, Polyxeni Katsoupi, Rinku Rajan, Jorge Yanez, Michael L. Roberts

Synpromics

Synpromics Ltd



## ABSTRACT

We have developed a gene promoter design and construction platform that integrates data derived from large-scale functional genomics datasets and employs machine learning algorithms in data analysis with a view to identify novel regulatory elements.

Elements are ranked according to many distinct criteria and subsequently used as component parts in synthetic promoter construction, using engineering biology principles.

Here we introduce the platform and present results detailing how we have employed it to create cell type selective promoters in muscle, liver and retina target cell populations.

In the liver, the activity of our synthetic promoter candidates is significantly higher than currently used industry standard liver-selective promoters.

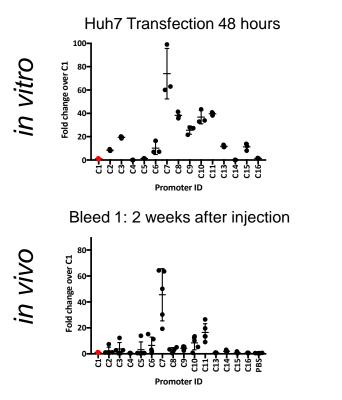
In muscle cells, we show that promoters are active in mature differentiated myotubes and we are

## **GENE & CELL THERAPY**

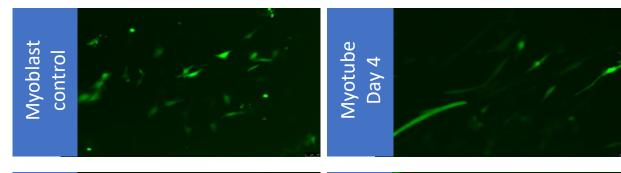
Huh7 AAV infection 72 hours

Bleed 2: 6 weeks after injection

### **1. Liver Promoters**



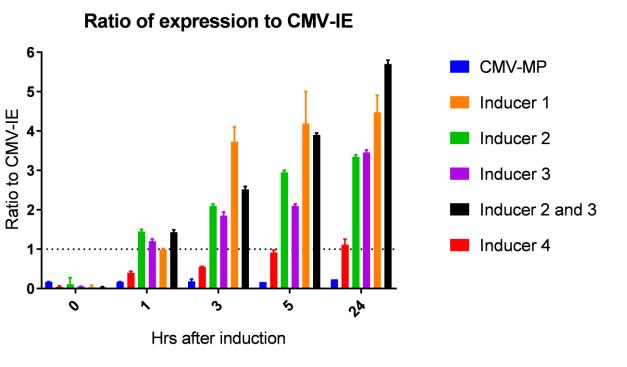
### 2. Muscle Promoters



## BIOPROCESSING

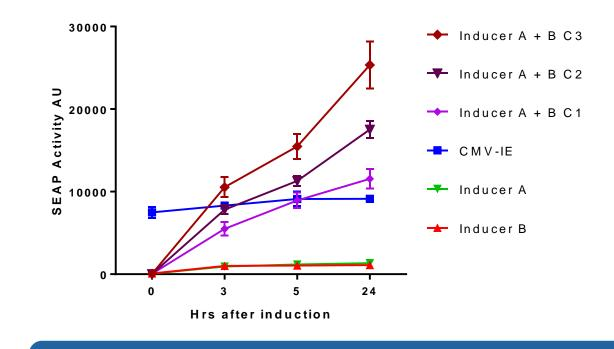
### **5. Inducible Promoters**

a. Single Element Induction



b. Multiple Element Induction – Logic Gate

SEAP activity of AND logic gate



further able to show a large dynamic range of activity.

RPE-selective promoter candidates are several-fold higher in vitro than is achievable with endogenous RPE-specific promoters such as RPE65, CRALBP and Bestrophin.

We have also used the platform to generate novel inducible promoters responsive to different chemical and biological stimuli, and whose activity is stimulated solely with the addition of an inducer, without the requirement for the co-expression of a trans-activator.

## **PROMPT® PLATFORM**



#### New levels of control, stability and precision Greater efficacy and potency, better safety, better targeting



#### Powered by PromPT®

Proprietary engine and machine learning engine, data driven design, development and validation

Any organism, any gene, any tissue, any condition The potential to be active only in specific cells or under certain conditions

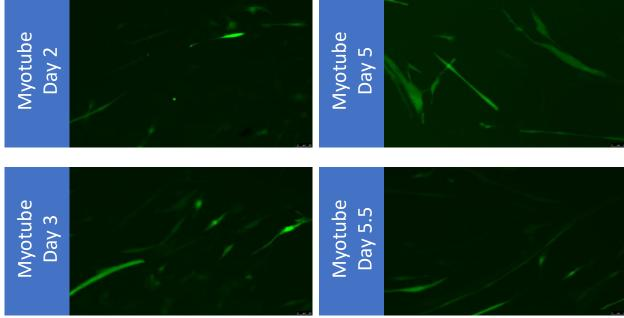
### Better yield for advanced bioprocessing applications

Viral vectors, monoclonal antibodies, recombinant proteins, reduced COGs

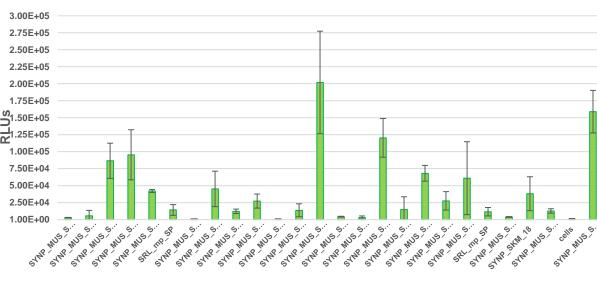


#### Centre of multidisciplinary expertise

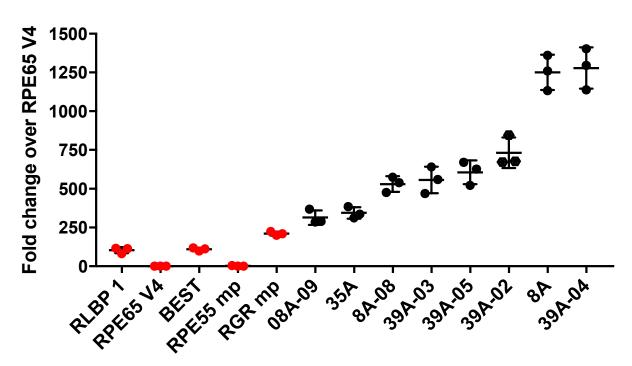
30 PhDs in bioinformatics, machine learning, molecular & cell biology, virology and vectorology







**3. RPE Promoters** 



### 4. Ubiquitous Promoters

Range of promoters tested in HEK293-F

## CONCLUSIONS

We present data showing promoters active in different cell types with large dynamic ranges of activity

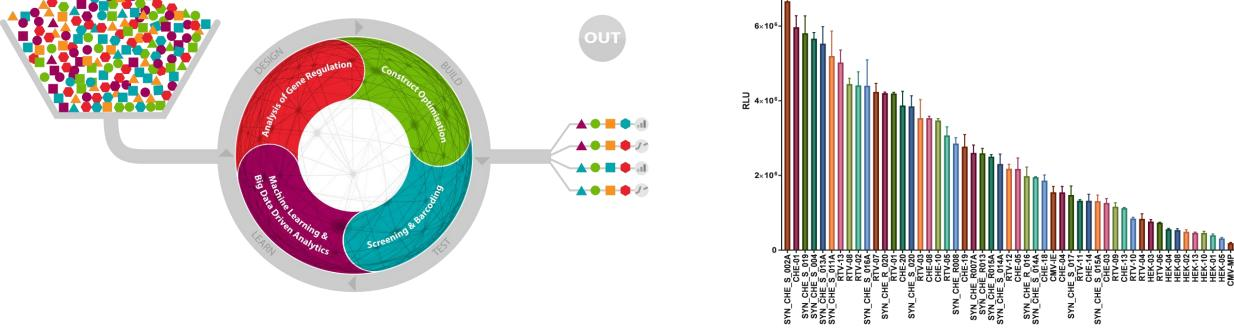
Promoters range in size from 150bp upwards; can include UTRs and introns

Promoters mediate highly selective gene regulation in the target cell type

Different types of elements can be combined to create logic gates based on transcriptional regulation.

In summary, we have developed a novel genomics-based platform that enables the rational design, synthesis and testing of mammalian gene regulatory elements, and whose output can help support the construction of the next generation of cell and gene therapeutics.

### REFERENCES



1. Peramuna et al. Evaluation of synthetic promoters in Physcomitrella patens. Biochem Biophys Res Commun. 2018 Jun 2;500(2):418-422.

2. Roberts et al. Bioinformatically Informed Design of Synthetic Mammalian Promoters. Methods Mol Biol. 2017;1651: 93-112.

3. Roberts (2011). The Use of Functional Genomics in Synthetic Promoter Design, Computational Biology and Applied Bioinformatics Heitor Lopes, IntechOpen.

Copyright © Synpromics 2018, All Rights Reserved.

